

BOARD OF DIRECTORS

Chair Charles J. Nielson Nielson, Hoover & Assoc

Chair Elect Steven J. Solomon.

GrayRobinson

Immediate Past Chair

George W. Foyo

LJ International LI C

Secretary Louis Nostro, Esq Gunster Firm

Assistant Secretary José A Abrante

Abraco Group, LLC

Treasurer Peter R. Harrison

Peter Harrison Realty

Assistant Treasurer Anne E. Helliwell Helliwell Lamily Loundation

Chair of YPOL

Alexander L. Nostro, Esq Gunster I:um

Harry W. Flynn, Jr., M D.

Bascom Palmer Eye Institute

Sheila Freed

Coldwell Banker Residential

Jill Granat, Esq. Restaurant Brand International

David Harrison

Harrison Crane Service

Christian Infante

SI-M Services, Inc.

Stacey W. Jones, PID

Retired, M-DCPS Alan P. Levitt, O D

Retired Ontometrist

Alı Mandsaurwala

Accessible Home Health Care

of Aventura

Craig McKeown, M.D.

Bascom Palmer Eve Institute

Dehorah A Montilla

Retired M-DCPS

Stephen A. Morris, O.D.

Optometrist

Ralph Niebles

RLN Consulting 1.1 C

Scott J. Richey

Northern Trust Bank

Caterina Sastri

Compass Real Estate

Robert J Shelley III
Rotary Club of Miami

Alex Suarez

Moss and Associates

Mauricio Villasuso

Faust Commercial

Frank J Voytek

Retired Loxhall Advisory

Angela Whitman

Community Philanthropist

President & CEO

Virginia A. Jacko

Legal Counsel

Rene J. González-Llorens, Esq. Shutts & Bowen IIP



MIAMI LIGHTHOUSE ANNUAL REPORT 2022

Dear Friends of Miami Lighthouse,

Thanks to you, our stakeholders, 2022 was a year of empowerment for children, youth and adults who because of your generosity can lead more productive and independent lives. Together we are building a more inclusive future for the blind and visually impaired in school, work and society. The purpose of this annual report is to share with you our 2022 year-end financial status. We are particularly proud of the fact that 85 cents of every donor dollar goes to program services (see Functional Expense Allocation on page 2).

Since 1930 Miami Lighthouse has transformed lives by offering programs with confirmed best practices including education, vision rehabilitation and training in the latest technology, which levels the playing field for blind and visually impaired people of all ages. As our adult clients master new skills we see them increasing their confidence, independence and productivity. Our early education programs, including Braille and computer literacy instruction, ensure that our youngest clients enter the adult world fully literate and able to compete with and work effectively alongside their sighted peers.

With the help of our donors and because of our sound fiscal management and efficient use of donor dollars, Miami Lighthouse will be able to respond to the changing and growing needs of our clients and continue to implement advancements in technology that bring new approaches and innovations to the services that we provide to our program participants well into the future.

Our nearly ten decades of providing high quality service to the blind and visually impaired has been made possible by the generosity of donors like you. Thank you for your help in sustaining our programs that pave the way to academic achievement and independence for our program participants. We trust that Miami Lighthouse will continue to be worthy of your philanthropic support in the future.

Sincerely.

Charles J. Nielson

Chairman, Board of Directors

2022 FINANCIAL REPORT

Thanks to our donors, Miami Lighthouse for the Blind and Visually Impaired, Inc. served 24,811 program participants in 2022, an increase of 23% over 2021. (See History of Program Participants Graph 2004-2022 on page 4.)

Also in 2022, net assets decreased \$6,015,949 or 10%. This decrease was mainly due to investment losses of \$5,536,048 and our recognition of an additional \$221,000 in annual depreciation expense for the Lighthouse Academy.

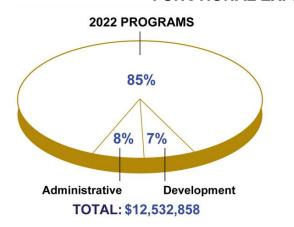
With the conclusion of our building campaign in 2021, more than ever, our ability to continue to increase services and touch the lives of many individuals will not be possible without the generosity of our donors and the wise management of our assets. Miami Lighthouse will continue to look for ways to secure new funding to support increases in operating costs that come with our commitment to expanding services for visually impaired children and adults.

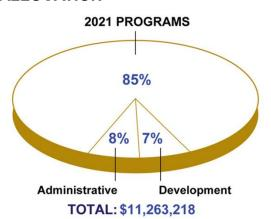
In 2022, we used 85% of every dollar received for program support to help people affected by vision loss.

Full financial statements, audited by Verdeja, De Armas & Trujillo, LLP, will be available on our website at: http://miami lighthouse.org/Docs/2022AuditReport.pdf after July 28th, 2023.

Richard Fernandez Chief Financial Officer

FUNCTIONAL EXPENSE ALLOCATION





MISSION STATEMENT

Through education, training, research and vision enhancement, Miami Lighthouse for the Blind and Visually Impaired provides hope, confidence, and independence to people of all ages.

2022 STATEMENT OF FINANCIAL POSITION

ASSETS	2022	2021
Cash and cash equivalents (including cash held in investment money		
funds of \$2,213,912 and \$1,111,977 and deferred revenues of		
\$2,096,604 and \$1,882,085 at Dec. 31, 2022 and 2021, respectively)	\$7,029,864	\$3,684,321
Cash designated for construction	1,133,899	1,525,946
Accounts receivable, net	1,492,659	695,875
Prepaid expenses and other assets	248,238	222,982
Contribution receivable, net, partially restricted	657,915	852,422
Beneficial interest in irrevocable trusts	279,761	279,761
Investment securities, partially restricted	29,105,569	37,831,922
Property and equipment, net	20,909,447	21,305,249
Note Receivable - NMTC 2020	5,735,700	5,735,700
TOTAL ASSETS	\$66,593,052	\$72,134,178
LIABILITIES AND NET ASSETS		
Accounts payable and accrued expenses	\$790,968	\$556,564
Deferred revenues	2,096,604	1,882,085
Line of credit	-	
Note payable	1,500,000	1,500,000
Notes payable - NMTC 2020, net	8,348,278	8,322,378
TOTAL LIABILITIES	\$12,735,850	\$12,261,027
NET ASSETS		
Without donor restrictions (including quasi-endowment of \$7,224,240		
and \$10,087,284 at Dec. 31, 2022 and 2021, respectively)	\$29,437,877	\$25,624,709
With donor restrictions	24,419,325	34,248,442
		59,873,151
TOTAL NET ASSETS	53,857,202	33,073,131
TOTAL NET ASSETS TOTAL LIABILITIES AND NET ASSETS	\$3,857,202 \$66,593,052	\$72,134,178
TOTAL LIABILITIES AND NET ASSETS 2022 STATEMENT OF FINA	\$66,593,052 ANCIAL ACTIVITIES	\$72,134,178
TOTAL LIABILITIES AND NET ASSETS 2022 STATEMENT OF FINA REVENUES, GAINS AND OTHER SUPPORT	\$66,593,052 ANCIAL ACTIVITIES 2022	\$72,134,178 2021
2022 STATEMENT OF FINA REVENUES, GAINS AND OTHER SUPPORT Bequests, legacies and trust income	\$66,593,052 ANCIAL ACTIVITIES 2022 \$153,383	\$72,134,178 2021 \$450,399
2022 STATEMENT OF FINA REVENUES, GAINS AND OTHER SUPPORT Bequests, legacies and trust income Contributions, net	\$66,593,052 ANCIAL ACTIVITIES 2022 \$153,383 4,484,642	\$72,134,178 2021 \$450,399 10,380,814
2022 STATEMENT OF FINA REVENUES, GAINS AND OTHER SUPPORT Bequests, legacies and trust income Contributions, net In-kind contributions	\$66,593,052 ANCIAL ACTIVITIES 2022 \$153,383 4,484,642 238,700	\$72,134,178 2021 \$450,399 10,380,814 259,861
2022 STATEMENT OF FINA REVENUES, GAINS AND OTHER SUPPORT Bequests, legacies and trust income Contributions, net In-kind contributions Grant funding, including from MDC	\$66,593,052 ANCIAL ACTIVITIES 2022 \$153,383 4,484,642	\$72,134,178 2021 \$450,399 10,380,814 259,861 4,987,665
2022 STATEMENT OF FINA REVENUES, GAINS AND OTHER SUPPORT Bequests, legacies and trust income Contributions, net In-kind contributions Grant funding, including from MDC Change in beneficial interest in irrevocable trust	\$66,593,052 ANCIAL ACTIVITIES 2022 \$153,383 4,484,642 238,700	\$72,134,178 2021 \$450,399 10,380,814 259,861 4,987,665 37,208
2022 STATEMENT OF FINA REVENUES, GAINS AND OTHER SUPPORT Bequests, legacies and trust income Contributions, net In-kind contributions Grant funding, including from MDC Change in beneficial interest in irrevocable trust Gain on forgiveness of Paycheck Protection Program loan	\$66,593,052 ANCIAL ACTIVITIES 2022 \$153,383 4,484,642 238,700 5,458,808	\$72,134,178 2021 \$450,399 10,380,814 259,861 4,987,665 37,208 987,360
2022 STATEMENT OF FINA REVENUES, GAINS AND OTHER SUPPORT Bequests, legacies and trust income Contributions, net In-kind contributions Grant funding, including from MDC Change in beneficial interest in irrevocable trust Gain on forgiveness of Paycheck Protection Program loan Other revenue	\$66,593,052 ANCIAL ACTIVITIES 2022 \$153,383 4,484,642 238,700 5,458,808 1,392,193	\$72,134,178 2021 \$450,399 10,380,814 259,861 4,987,665 37,208 987,360 776,222
2022 STATEMENT OF FINA REVENUES, GAINS AND OTHER SUPPORT Bequests, legacies and trust income Contributions, net In-kind contributions Grant funding, including from MDC Change in beneficial interest in irrevocable trust Gain on forgiveness of Paycheck Protection Program loan Other revenue Special events	\$66,593,052 ANCIAL ACTIVITIES 2022 \$153,383 4,484,642 238,700 5,458,808 1,392,193 325,231	\$72,134,178 2021 \$450,399 10,380,814 259,861 4,987,665 37,208 987,360 776,222 129,695
2022 STATEMENT OF FINA REVENUES, GAINS AND OTHER SUPPORT Bequests, legacies and trust income Contributions, net In-kind contributions Grant funding, including from MDC Change in beneficial interest in irrevocable trust Gain on forgiveness of Paycheck Protection Program loan Other revenue	\$66,593,052 ANCIAL ACTIVITIES 2022 \$153,383 4,484,642 238,700 5,458,808 1,392,193	\$72,134,178 2021 \$450,399 10,380,814 259,861 4,987,665 37,208 987,360 776,222
2022 STATEMENT OF FINA REVENUES, GAINS AND OTHER SUPPORT Bequests, legacies and trust income Contributions, net In-kind contributions Grant funding, including from MDC Change in beneficial interest in irrevocable trust Gain on forgiveness of Paycheck Protection Program loan Other revenue Special events TOTAL REVENUE, GAINS & OTHER SUPPORT EXPENSES	\$66,593,052 ANCIAL ACTIVITIES 2022 \$153,383 4,484,642 238,700 5,458,808 1,392,193 325,231	\$72,134,178 2021 \$450,399 10,380,814 259,861 4,987,665 37,208 987,360 776,222 129,695 \$18,009,224
2022 STATEMENT OF FINA REVENUES, GAINS AND OTHER SUPPORT Bequests, legacies and trust income Contributions, net In-kind contributions Grant funding, including from MDC Change in beneficial interest in irrevocable trust Gain on forgiveness of Paycheck Protection Program loan Other revenue Special events TOTAL REVENUE, GAINS & OTHER SUPPORT	\$66,593,052 ANCIAL ACTIVITIES 2022 \$153,383 4,484,642 238,700 5,458,808 1,392,193 325,231 \$12,052,957	\$72,134,178 2021 \$450,399 10,380,814 259,861 4,987,665 37,208 987,360 776,222 129,695
2022 STATEMENT OF FINA REVENUES, GAINS AND OTHER SUPPORT Bequests, legacies and trust income Contributions, net In-kind contributions Grant funding, including from MDC Change in beneficial interest in irrevocable trust Gain on forgiveness of Paycheck Protection Program loan Other revenue Special events TOTAL REVENUE, GAINS & OTHER SUPPORT EXPENSES Vision rehabilitation program Alternative rehabilitation services	\$66,593,052 ANCIAL ACTIVITIES 2022 \$153,383 4,484,642 238,700 5,458,808 1,392,193 325,231 \$12,052,957	\$72,134,178 2021 \$450,399 10,380,814 259,861 4,987,665 37,208 987,360 776,222 129,695 \$18,009,224
2022 STATEMENT OF FINA REVENUES, GAINS AND OTHER SUPPORT Bequests, legacies and trust income Contributions, net In-kind contributions Grant funding, including from MDC Change in beneficial interest in irrevocable trust Gain on forgiveness of Paycheck Protection Program loan Other revenue Special events TOTAL REVENUE, GAINS & OTHER SUPPORT EXPENSES Vision rehabilitation program Alternative rehabilitation services Transition services and vocational training program	\$66,593,052 ANCIAL ACTIVITIES 2022 \$153,383 4,484,642 238,700 5,458,808 1,392,193 325,231 \$12,052,957	\$72,134,178 2021 \$450,399 10,380,814 259,861 4,987,665 37,208 987,360 776,222 129,695 \$18,009,224 \$552,751 984,488
2022 STATEMENT OF FINA REVENUES, GAINS AND OTHER SUPPORT Bequests, legacies and trust income Contributions, net In-kind contributions Grant funding, including from MDC Change in beneficial interest in irrevocable trust Gain on forgiveness of Paycheck Protection Program loan Other revenue Special events TOTAL REVENUE, GAINS & OTHER SUPPORT EXPENSES Vision rehabilitation program Alternative rehabilitation services	\$66,593,052 ANCIAL ACTIVITIES 2022 \$153,383 4,484,642 238,700 5,458,808 1,392,193 325,231 \$12,052,957 \$557,141 1,081,022 1,255,543	\$72,134,178 2021 \$450,399 10,380,814 259,861 4,987,665 37,208 987,360 776,222 129,695 \$18,009,224 \$552,751 984,488 1,275,211
2022 STATEMENT OF FINA REVENUES, GAINS AND OTHER SUPPORT Bequests, legacies and trust income Contributions, net In-kind contributions Grant funding, including from MDC Change in beneficial interest in irrevocable trust Gain on forgiveness of Paycheck Protection Program loan Other revenue Special events TOTAL REVENUE, GAINS & OTHER SUPPORT EXPENSES Vision rehabilitation program Alternative rehabilitation services Transition services and vocational training program Early intervention/Pre-K through 2nd grade	\$66,593,052 ANCIAL ACTIVITIES 2022 \$153,383 4,484,642 238,700 5,458,808 1,392,193 325,231 \$12,052,957 \$557,141 1,081,022 1,255,543 4,724,013	\$72,134,178 2021 \$450,399 10,380,814 259,861 4,987,665 37,208 987,360 776,222 129,695 \$18,009,224 \$552,751 984,488 1,275,211 4,223,387
2022 STATEMENT OF FINA REVENUES, GAINS AND OTHER SUPPORT Bequests, legacies and trust income Contributions, net In-kind contributions Grant funding, including from MDC Change in beneficial interest in irrevocable trust Gain on forgiveness of Paycheck Protection Program loan Other revenue Special events TOTAL REVENUE, GAINS & OTHER SUPPORT EXPENSES Vision rehabilitation program Alternative rehabilitation services Transition services and vocational training program Early intervention/Pre-K through 2nd grade Heiken Children's Vision Program	\$66,593,052 ANCIAL ACTIVITIES 2022 \$153,383 4,484,642 238,700 5,458,808 1,392,193 325,231 \$12,052,957 \$557,141 1,081,022 1,255,543 4,724,013 2,997,810	\$72,134,178 2021 \$450,399 10,380,814 259,861 4,987,665 37,208 987,360 776,222 129,695 \$18,009,224 \$552,751 984,488 1,275,211 4,223,387 2,531,159
2022 STATEMENT OF FINA REVENUES, GAINS AND OTHER SUPPORT Bequests, legacies and trust income Contributions, net In-kind contributions Grant funding, including from MDC Change in beneficial interest in irrevocable trust Gain on forgiveness of Paycheck Protection Program loan Other revenue Special events TOTAL REVENUE, GAINS & OTHER SUPPORT EXPENSES Vision rehabilitation program Alternative rehabilitation services Transition services and vocational training program Early intervention/Pre-K through 2nd grade Heiken Children's Vision Program Administrative and general	\$66,593,052 ANCIAL ACTIVITIES 2022 \$153,383 4,484,642 238,700 5,458,808 1,392,193 325,231 \$12,052,957 \$557,141 1,081,022 1,255,543 4,724,013 2,997,810 1,034,514	\$72,134,178 2021 \$450,399 10,380,814 259,861 4,987,665 37,208 987,360 776,222 129,695 \$18,009,224 \$552,751 984,488 1,275,211 4,223,387 2,531,159 908,346
2022 STATEMENT OF FINA REVENUES, GAINS AND OTHER SUPPORT Bequests, legacies and trust income Contributions, net In-kind contributions Grant funding, including from MDC Change in beneficial interest in irrevocable trust Gain on forgiveness of Paycheck Protection Program Ioan Other revenue Special events TOTAL REVENUE, GAINS & OTHER SUPPORT EXPENSES Vision rehabilitation program Alternative rehabilitation services Transition services and vocational training program Early intervention/Pre-K through 2nd grade Heiken Children's Vision Program Administrative and general Development	\$66,593,052 ANCIAL ACTIVITIES 2022 \$153,383 4,484,642 238,700 5,458,808 1,392,193 325,231 \$12,052,957 \$557,141 1,081,022 1,255,543 4,724,013 2,997,810 1,034,514 882,815	\$72,134,178 2021 \$450,399 10,380,814 259,861 4,987,665 37,208 987,360 776,222 129,695 \$18,009,224 \$552,751 984,488 1,275,211 4,223,387 2,531,159 908,346 787,876
2022 STATEMENT OF FINA REVENUES, GAINS AND OTHER SUPPORT Bequests, legacies and trust income Contributions, net In-kind contributions Grant funding, including from MDC Change in beneficial interest in irrevocable trust Gain on forgiveness of Paycheck Protection Program loan Other revenue Special events TOTAL REVENUE, GAINS & OTHER SUPPORT EXPENSES Vision rehabilitation program Alternative rehabilitation services Transition services and vocational training program Early intervention/Pre-K through 2nd grade Heiken Children's Vision Program Administrative and general Development TOTAL EXPENSES Changes in Net Assets before investment gains/(losses), net	\$66,593,052 ANCIAL ACTIVITIES 2022 \$153,383 4,484,642 238,700 5,458,808 1,392,193 325,231 \$12,052,957 \$557,141 1,081,022 1,255,543 4,724,013 2,997,810 1,034,514 882,815 \$12,532,858 (479,901)	\$72,134,178 2021 \$450,399 10,380,814 259,861 4,987,665 37,208 987,360 776,222 129,695 \$18,009,224 \$552,751 984,488 1,275,211 4,223,387 2,531,159 908,346 787,876 \$11,263,218 6,746,006
2022 STATEMENT OF FINA REVENUES, GAINS AND OTHER SUPPORT Bequests, legacies and trust income Contributions, net In-kind contributions Grant funding, including from MDC Change in beneficial interest in irrevocable trust Gain on forgiveness of Paycheck Protection Program loan Other revenue Special events TOTAL REVENUE, GAINS & OTHER SUPPORT EXPENSES Vision rehabilitation program Alternative rehabilitation services Transition services and vocational training program Early intervention/Pre-K through 2nd grade Heiken Children's Vision Program Administrative and general Development TOTAL EXPENSES Changes in Net Assets before investment gains/(losses), net Investment gain/(loss), net	\$66,593,052 ANCIAL ACTIVITIES 2022 \$153,383 4,484,642 238,700 5,458,808 1,392,193 325,231 \$12,052,957 \$557,141 1,081,022 1,255,543 4,724,013 2,997,810 1,034,514 882,815 \$12,532,858 (479,901) (5,536,048)	\$72,134,178 2021 \$450,399 10,380,814 259,861 4,987,665 37,208 987,360 776,222 129,695 \$18,009,224 \$552,751 984,488 1,275,211 4,223,387 2,531,159 908,346 787,876 \$11,263,218 6,746,006 3,238,281
2022 STATEMENT OF FINA REVENUES, GAINS AND OTHER SUPPORT Bequests, legacies and trust income Contributions, net In-kind contributions Grant funding, including from MDC Change in beneficial interest in irrevocable trust Gain on forgiveness of Paycheck Protection Program loan Other revenue Special events TOTAL REVENUE, GAINS & OTHER SUPPORT EXPENSES Vision rehabilitation program Alternative rehabilitation services Transition services and vocational training program Early intervention/Pre-K through 2nd grade Heiken Children's Vision Program Administrative and general Development TOTAL EXPENSES Changes in Net Assets before investment gains/(losses), net	\$66,593,052 ANCIAL ACTIVITIES 2022 \$153,383 4,484,642 238,700 5,458,808 1,392,193 325,231 \$12,052,957 \$557,141 1,081,022 1,255,543 4,724,013 2,997,810 1,034,514 882,815 \$12,532,858 (479,901)	\$72,134,178 2021 \$450,399 10,380,814 259,861 4,987,665 37,208 987,360 776,222 129,695 \$18,009,224 \$552,751 984,488 1,275,211 4,223,387 2,531,159 908,346 787,876 \$11,263,218 6,746,006

CURRENT CHARITY NAVIGATOR SCORES

Miami Lighthouse for the Blind and Visually Impaired has received 13 consecutive 4-star ratings, the highest rating possible, from the nation's premier independent nonprofit evaluator Charity Navigator. Only 1% of the charities rated by Charity Navigator have received 13 consecutive 4-star ratings indicating that Miami Lighthouse outperforms most other charities in America.

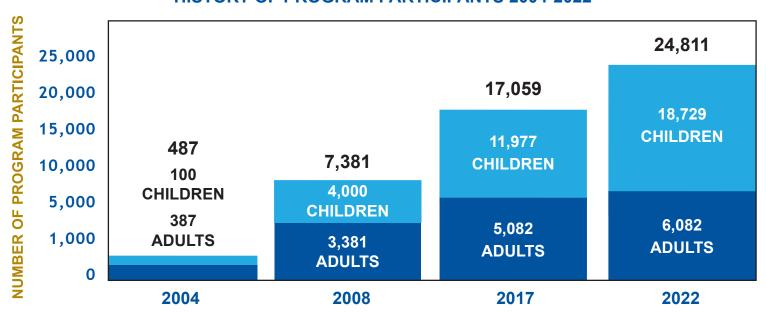


CHARITY NAVIGATOR ENCOMPASS BEACONS

We are proud to have received **100%** on the Beacons for Accountability and Finance, Leadership and Adaptability, and Culture and Community. Respectively, these beacons provide an assessment of:

- a charity's **financial health** (financial efficiency, sustainability and trustworthiness) and its commitment to governance practices and policies;
- the organization's **leadership capacity**, strategic thinking and planning, and ability to innovate or respond to changes in constituent demand/need or other relevant social and economic conditions to achieve the organization's mission; and
- the organization's **culture and connectedness** to the community it serves.

HISTORY OF PROGRAM PARTICIPANTS 2004-2022



2022 HONOR ROLL OF DONORS

Miami Lighthouse (Federal Tax ID #59-0637847) is a 501 (c)(3) organization. We are grateful for program funding from The Children's Trust; Florida Department of Education Division of Blind Services; the State of Florida; Florida Department of Health; Florida Department of Transportation; Miami-Dade County; City of Miami; the School Board of Miami-Dade County, Florida; the Early Learning Coalition of Miami-Dade and Monroe Counties; and Monroe County Public Schools. We rely on the generosity of our donors, many of whom are shown below, to help with our funding needs. In 2022, 2,246 contributions and pledges were received both for support of programs for children and adults. Lighthouses serving the blind throughout the United States are autonomous, have no affiliation with each other and do not share funding. Listed below are cumulative gifts received between January 1 and December 31, 2022. Donations less than \$500 are greatly appreciated and are listed in our newsletter, but are not listed below.

\$1,000,000 and above Spencer Trust

\$100,000 - \$999,999

The Batchelor Foundation, Inc. The Dunspaugh-Dalton Foundation Florida Blue Foundation Florida Blue Joseph & Sherrie Garfield Charitable Foundation Mr. Walter Lieber

The Honorable Sally A. Heyman The William R. Kenan, Jr.

Charitable Trust

Lions Clubs of Florida. Multiple District 35 and Johnson & Johnson Vision

Lions Club of Miami Lions for the Blind

Peacock Foundation, Inc.

Jack Taylor Family Foundation, Inc. Samuel E. and Mary W. Thatcher

Foundation, Inc.

Marta Weeks Irrevocable CLAT H. Angela Whitman Foundation The Wildflower Foundation, Inc.

\$50,000 - \$99,999 Anthony R. Abraham Foundation Micky and Madeleine Arison Family Foundation Baptist Health South Florida Community Benefit Mr. George W. Fovo Children's Services Council of Broward Holland & Knight LLP Ms. Linda L. Corey The James Deering Trust The Saul and Theresa Esman Foundation. Inc. **Hearst Foundation** The A.D. Henderson Foundation, Inc. The Lewis Prize Foundation, Inc. Mr. and Mrs. Charles J. Nielson

at The Miami Foundation

\$50,000 - \$99,999 (continued)

Dixie Landscape, LLC Mr. and Mrs. Jeffrey S. Reamer Ms. Christine E. Stiefel The Family Foundation Joseph Weintraub Family Foundation, Inc.

\$10,000 - \$49,999

ABB Optical Group Mr. Angel Alvarez Mr. and Mrs. José A. Abrante Cosio, Jr.

The Honorable Vance Aloupis NEA Insurance Group, LLC

Mr. and Mrs. William E. Beckham

Mr. and Mrs. Will Beckham

Ms. Marlene R. Brody

Lions Club of Miami Foundation, Inc. Comcast NBCUniversal Foundation

Comcast

Florida Panthers Foundation Florman Family Foundation, Inc.

Marion Domnauer Golden

Revocable Trust

Mrs. Marion Golden

Ms. Jill Granat

Mr. Larry Greenwald and Ms. Karen Adler

Harper Family Charitable

Foundation, Inc.

Health Foundation of South Florida Helliwell Family Foundation, Inc.

Mr. Keith Hennessy

Paul and Beatriz Hicks Charitable

Foundation. Inc.

Joel Hirschhorn, P.A.

Ms. Ines Marrero-Prigues

Ms. Virginia A. Jacko

and Robert B. Jacko, Ph.D.

Charles N. and Eleanor Knight Leigh Donna R. Blaustein, Esq. Foundation

Lynn Liddell Charitable Fund, a donor The Jorge M. Pérez Family Foundation advised fund at Fidelity Charitable

Dr. John T. Macdonald Foundation, Inc. Mr. and Mrs. Ali Mandsaurwala Marlins Foundation, Inc. Ms. Maureen M. McLaughlin Miami-Dade County CDBG Program Miami Kids Magazine Ms. Karla Richev Mr. and Mrs. William L. Morrison Albert H. and Jane D. Nahmad Foundation, Inc. Mr. and Mrs. Louis Nostro Jennifer W. Jones, Esq. and Dr. W. Kinzy Jones, Jr. Ocean Reef Community Foundation. Inc. Quantum Foundation Inc. The Sophie, Charles and Helen A. Rakowsky Family Revocable Living Trust The Honorable Raquel A. Regalado Mr. and Mrs. Richard Roth Sam Berman Charitable Foundation, Inc. Jack and Marjorie Schillinger Family Foundation, Inc. Shutts & Bowen LLP René Gonzalez-Llorens, Esq. The Honorable Rebeca Sosa TD Charitable Foundation

The Able Trust

The Miami Foundation

Miami Connected -The Miami

Foundation Digital Equity Grant

The Miami Foundation Community

Grant Program

Mr. and Mrs. Michael D. Wohl

\$5,000 - \$9,999

Trish and Dan Bell and Arnold S. Blaustein, M.D. Carl Zeiss Vision, Inc. Alvah H. & Wyline P. Chapman Foundation, Inc. Richard P. Cole, Esq.

2022 HONOR ROLL OF DONORS

\$5,000 - \$9,999 (continued) Victor and Emily Damiano Charitable Trust Dex Imaging, LLC Harry F. Duncan Foundation, Inc. Ms. Anneliese H. Duncan The Edelweiss Foundation Ms. Annie Holcombe Florida Power & Light Company Mr. and Mrs. Gary D. Fox William F. and Betty Frantz Memorial Fund **Futernick Family Foundation** Gelatt-Gephart Foundation Inc. Ms. Christina Gettv Dr. and Mrs. Murray Heiken Help the Helpers Miami-Dade Gift Allegany Franciscan Ministries Coral Gables Community Foundation Health Foundation of South Florida Key Biscayne Community Foundation The Children's Trust The Frederick A. DeLuca Foundation The Jorge M. Pérez Family Foundation The Miami Foundation United Way Miami Ms. J. Megan Kelly Kramer Portraits Ms. Sharon L. Kranys Lopez-Cantera Charitable Foundation, Inc. Mr. Carl Perez Publix Super Markets Charities, Inc. Ms. Karen Raben Mrs. Estelle Rosenfield Mr. and Mrs. Scott K. Sime Ms. Joan Spector TD Bank This 'N That Shop Uber Technologies, Inc. Mr. and Mrs. Mauricio Villasuso Mr. and Mrs. Frank J. Voytek Walgreens Co. Margaret and R. Parks Williams Charitable Foundation

\$2,500 - \$4,999

Ms. Norma Jean Abraham
The Amaturo Family Foundation, Inc.
American Printing House
for the Blind Inc.
American Gift Corporation
Ms. Jennifer Kluger
Anonymous Donors

The Wiseheart Foundation, Inc.

Anonymous Donors at our It's Possible To See Art Without Sight Art Walk event Charles Family Charitable Foundation Ted and Jan Charles Citizens Interested in Arts Coral Gables Community Foundation Essilor of America, Inc. Maria and Bud Farrey The George and Luisa Foyo Foundation of the Avco Charitable Foundation Mr. and Mrs. George W. Foyo Genesis Systems Consulting, LLC GrayRobinson, P.A. Mr. Steven J. Solomon Grove Bank & Trust Mr. Herbert S. Gruber Mr. and Mrs. Stuart Harries Mr. and Mrs. John H. B. Harriman Mr. and Mrs. Charles Kaplanek R. Kirk Landon 1999 Charitable Remainder Unitrust Mr. Paul Ledon Marh Foundation, Inc. J. N. McArthur Foundation Ms. Nancy Jean Davis Millares Asset Management, LLC Mr. Alberto Milo, Jr Mr. Oscar Munos Drs. Shirley Press and William Rapoport Read Law PLLC Ms. Alexis Read Robert Russell Memorial

\$1,000 - \$2,499

Ms. Angela Smith

Foundation

1 Hotel South Beach
Mr. Edward Acle
Affiliated Health Care
Dr. Barry N. Burak
Dr. and Mrs. Douglas R. Anderson
Mr. Charles J. Bahry
Bayside Marketplace
Mrs. Faye Becker
Mr. Richard A. Berkowitz
Ms. Suzanne Best
The Betsy South Beach
The Biltmore Hotel
Ms. Yolanda Bogarin

Mr. Dennis Carson Ms. Monica Castro Mr. Gustavo Caveda Celebrity Cruises Betty Cheng Ahing Melanie S. Cherdack, Esq. The Honorable Sue M. Cobb and The Honorable Charles E. Cobb Mrs. Gail Cohen Lion Jane Colona Susan Conroy Mr. Carlos De Cespedes Mr. Bernard Degnan Do Unto Others Trust, Inc. **Drink Moment** Mrs. Gail Edelstein Ms. Patricia Erickson Mr. Juan Fernandez Barquin Dr. and Mrs. Lee Friedman Ms. Pamela J. Garrison Dr. and Mrs. Edward C. Gelber Global Village Charitable Trust Mr. Daniel R. Lewis Ms. Annette J. Glogover Mr. Doug Gluck Adrianna & Manuel Gonzalez Trust Ms. Jane Goodman Mr. and Mrs. Michael P. Hannau Ms. Anita Hansen Mr. and Mrs. Michael Harrison Mr. and Mrs. Peter R. Harrison Mr. and Mrs. David Harrison Mr. Carl Heraix Mr. and Mrs. Andrew Hertz RJ Hutton Charitable Trust Ida Hutzler Charitable Trust Ms. Lourdes Jofre-Collett JW Marriott Miami Turnberry Resort and Spa Mr. Allen Kaplan Ms. Vivian Katz Mr. Thomas S. Kenan, III Ms. Martha Kent Mr. Peter Kepes Key Biscayne Community Foundation Korean Presbyterian Church of Miami Dr. and Mrs. Alan P. Levitt Ed London and Claire Amerena London Lowe Art Museum -University of Miami D. Richard Mead Charitable

Foundation

Meraki Wellness & Healing, Inc.

Miami Dolphins Foundation

Miami Springs Lions Club

Ms. Isabel Cancela

2022 HONOR ROLL OF DONORS

\$1,000 - \$2,499 (continued)

Milam's Markets

Miller Construction Company

Mr. Melvin Miller

Mrs. Ruth Haerdi Mitchell

Monster Sound Productions

Mr. and Mrs. Peter Mosheim

Multivision Video & Film

Mr. Robert Berkowitz

Ms. Eva Nagymihaly

Mr. and Mrs. Charles D. Nielson

Mr. and Mrs. Joseph Nielson

Mr. and Mrs. Ian A. Nipper

OrCam Technologies

Panorama Tower Management LLC

Mr. Austin Hollo

Mr. Michael Pavlou

Pollo Tropical

Mr. and Mrs. Max Praschnik

Publix Super Markets, Inc.

Store No. 00054

Mr. Jeffery P. Rabalais

Ms. Mary E. Rice

Margaret A. Rolando, Esq.

Ms. Sheryl Rosenfield

Rotary Club of Miami

Mr. and Mrs. Edward B. Ruggiero

Ms. Ybis Sanabria

Mr. Scott Schertzer

Mrs. Delora Shapiro

Mrs. Terri Shikany

Mr. Gerald Shwartz

Mrs. Paula Sims Massey

Mr. Cameron E. Sisser

Mr. Eric R. Sisser

Mr. and Mrs. Steven J. Solomon

Mr. Alfredo Sotolongo

South Florida Police Benevolent

Association, Inc.

Miami-Dade Police Department

Bomb Squad

Mr. Michael Spritzer

The Honorable Micky Steinberg

Ms. Rita S. Stone

Mr. and Mrs. Alex Suarez

The Tonkinson Foundation

TracFone Wireless, Inc.

Mr. and Mrs. John R. Trimberger Verdeja, De Armas & Trujillo, LLP

W South Beach

Waste Connections

Ms. Dale Chapman Webb

Weiss Serota Helfman Cole

& Bierman, P.L.

Sara H. Woodruff Foundation

Wragg & Casas Public Relations

Mr. Ramon F. Casas

\$500 - \$999

Alpha Charter of Excellence, Inc.

AmazonSmile Foundation

on behalf of Anonymous Donors Mr. and Mrs. Ray C. Applebaum

Nancy Bailey

Ms. Carolann Baldyga

Drs. Emilio H. Balius and Laura Balius

Ms. Marjorie Baron

Ms. Ellen Berger

Elise and Gil Bonwitt Philanthropic

Fund of The Foundation of the Greater Miami Jewish Federation

Ms. E. Samantha Brady-Dean

The Robert Owen Bussey

Family Foundation

Mr. and Mrs. C. Robert Campbell

Carlos Alves & JC Studios

CBRE

Mr. and Mrs. Richard T. Dalton

Ms. Nihusa P. Dias and Mr. Kalel Dias

Mr. and Mrs. Edward A. Donaldson

Ms. Yadira Duenas

Mr. and Mrs. Juan Dupuy

E11even

Ms. Yvonne Eldridge

Ms. Linda A. Ellis

Dr. and Mrs. Kenneth Emonds

Mr. Anotnio Farinas

Ms. Rebecca Fishman Lipsey

Denise Flanigans

James Flanigans

Dr. and Mrs. Richard K. Forster

Freedom Scientific

Ms. Linda Glottmann

Captain Robert C. Grant

Mr. Peter Harrison

Ms. Lauren Harshman

The Honorable Eileen Higgins

House of Huston Foundation

Mr. and Mrs. Christian Infante

Jaxson Maximus

Mr. and Mrs. Neisen O. Kasdin

Mr. and Mrs. Hardy Katz

Ms. Susan P. Kelley

and William R. Roy, Ph.D.

Mr. Hank Klein and Ms. Lisa Sloat

Mrs. Mary Alice Kubit

Mr. Cristian J. LaCapra

Mr. James Lai

Dr. Nuria Lawson

DI. Nulla Lawsoll

Ms. Patricia Lieberman

Mr. Joe Longueira

Ms. Marsha G. Madorsky, P.A.

Mr. and Mrs. Manuel Montilla

Ms. Ana C. Moreno

Ms. Ana Moreno-Pascual

Mr. David S. Paresky

and Linda K. Paresky, Ph.D.

Ms. Elena Pastoriza

Mr. and Mrs. George Pedersen

Power Access, Inc.

Ms. Bertha Ramos

Ms. Debora Ramsey

Rays Jewelry Corp.

Restaurant Brands International

US Services LLC

Revacomm

Rotary Club of Coral Gables

Ms. Carol P. Russo

Mr. Donald J. Sackrider

The American Salam Charitable

Foundation of Miami, Inc.

Mr. and Mrs. Scott Sander

Shelborne South Beach Mr. and Mrs. Robert J. Shelley III

Ms. Joanne Silva

Ms. Sharon Silver

Ms. Elizabeth Sime Conroy

Ms. Mary A. Snow

Mr. Josh Soto

Dr. Adam Stelzer

Mr. and Mrs. Stephen M. Takach

Mr. John A. Talamas

Ms. Patricia A. Temple

Tropical Financial Credit Union

Gerald Urthegrove

Virgil P. Warren Foundation

Ms. Susan R. Weiss

Ms. Harriet C. Wolf Dr. Bryan Wolynski

Yelen Family Fund